

2W(UW)系列电磁阀(大口径)

2W (UW) Series Solenoid Valve (Large Aperture)



订购码 | Ordering Code



规格代码 2W:二位二通电磁阀(直动式) 2S:不锈钢二位二通电磁阀(直动式)

solenoid valve(direct drive type)

Specification Code 2W:two position two way solenoid valve (direct drive type)a 2S:stainless steel two position two way

Aperture of Flow Rate 160: 16mm 200: 20mm 250: 25mm

160

流量孔径

350: 35mm 400: 40mm 500: 50mm

接管口径

及盲口程 Joint Pipe Bore 10: 3/8" 15: 1/2" 20: 3/4" 25: 1" 35: 1¹/4" 40: 1¹/2" 50: 2"

NO

初始状态 空白: 常闭型 NO: 常开型 Initial Estate Blank: Normal

NO:Normal Open

AC110V

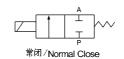
标准电压 Standard Voltage DC12V DC24V AC24V 50/60Hz

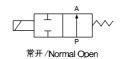
AC36V 50/60Hz AC110V 50/60Hz AC220V 50/60Hz AC380V 50/60Hz



Oil Seal Code Blank: NBR V: VITON(for hightemperature)

图形符号 | Graphic Symbol





规格 | Specification

型 号	2W160-10	2W160-15	2W200-20	2W250-25	2W350-35	2W400-40	2W500-50			
Model	2S160-10	2S160-15	2\$200-20	2\$250-25	2\$350-35	2\$400-40	2\$500-50			
工作介质 Working Medium	空气、水、油、瓦斯 Air, Water, Oil, Gas									
动作方式 Motion Pattern	直动式 Direct Drive Type									
型式 Type	常闭型 Normal Close Type; 常开型 Normal Open Type									
流量孔径 mm Aperture of Flow Rate	16	16	20	25	35	40	50			
CV 值 CV Value	4.8	4.8	7.6	12	24	29	48			
接管口径 Joint Pipe Bore	G3/8"	G1/2"	G3/4"	G1"	G1 ¹ /4"	G1 ¹ /2"	G2"			
使用流体粘滞度 Operation Fluid Viscosity	20 CST以下 (Below)									
使用压力 Working-pressure	水 Water: 0~0.5MPa; 空气 Air: 0~0.7MPa; 油 Oil: 0~0.5MPa; 瓦斯 Gas: 0~0.7MPa;									
最大耐压力 Max. Pressure Resistance	1.05MPa									
工作温度范围 Operating Temperature	-5~+80°C									
使用电压范围 Range	± 10%									
本体材质 Voltage Range	2W: 黄铜 Brass; 2S: 不锈钢 Stainless Steel									
油封材质 Material of Body	NBR, EPDM或VITON / NBR, EPDM or VITON									

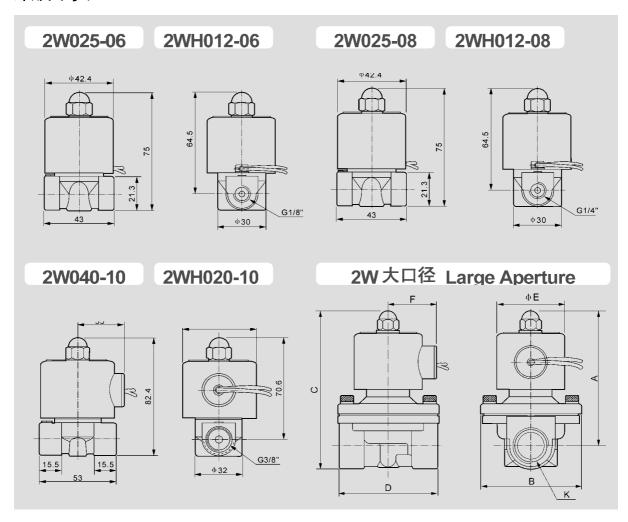
^{*}特殊电压及特殊规格请与厂方接洽 Please contact Factory for special voltage and Specification.



2W(UW)系列电磁阀(大口径)

2W (UW) Series Solenoid Valve (Large Aperture)

外形尺寸 | Overall Dimension



尺寸表 | Dimension Sheet

型 号 Model	А	В	С	D	E	F	К
2W160-10	101.5	57	117	69	50	36	G3/8
2W160-15	101.5	57	117	69	50	36	G1/2
2W200-20	107	57	123.5	73	50	36	G3/4
2W250-25	111.5	73.5	134.5	99	50	36	G1
2W350-35	142	95	172	123	70.5	56	G11/4
2W400-40	142	95	172	123	70.5	56	G11/2
2W500-50	172	123	209	168	70.5	56	G2