ISO9001:2000



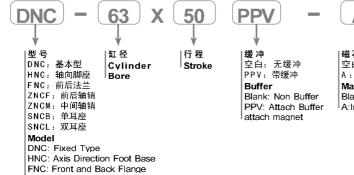
## DNC 系列 ISO6431 标准气缸

DNC Series ISO6431 Standard Cylinder





#### 订购码 | Ordering Code





### 规格 | Specification

ZNCF: Front and Back Axis Pin ZNCM: Middle Axis Pin SNCB: Single Earring Base SNCL: Double Earring Base

内径 Bore (mm)	32	40	50	63	80	100							
工作介质 Motion Pattern		经过滤的空气 Fitered Air											
动作形式 Working Medium		双动 Double Action											
耐压实验压力 Compression Pressure		1.5MPa											
最高使用压力 Max.Operating Pressure		1.0MPa											
最低工作压力 Min.Operating Pressure		0.1MPa											
缓冲 Buffer		气缓冲(标准) Air Buffer(Standard)											
环境温度 Condition Temperature			5~6	<b>60</b> °C									
使用速度 Operating Speed			50~50	0mm/s									
行程误差 Margin of Stroke Error (mm)			0~250 0 251~10	000 <sup>+1.5</sup> 1001~1500 <sup>+2</sup>	10								
使用寿命 Operating Life			不低于 Not les	ss than 4000Km									
润滑 Lubricate			不需要 Not N	Necessary+1.0									
接管口径 Joint Pipe Bore	1/8"		1/4"		3/8"	1/2"							



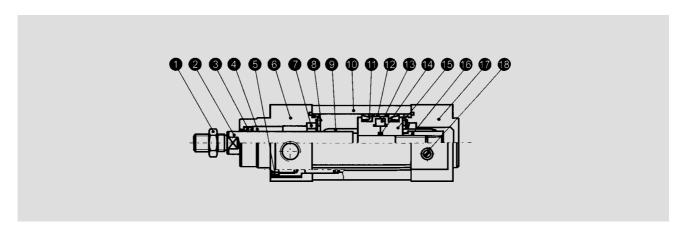
DNC Series ISO6431 Standard Cylinder

## 行程 | Stroke

内径	标准行程	缓冲行程	最大行程范围
Bore	Standard Stroke	Buffer Stroke	Max.Stroke Range
32		20	
40	25 40 50 80	20	
50	100 125 160	22	40,0000
63	200 250 320	22	10~2000
80	400 500	32	
100		32	

内径 Bore	磁性开关最小行程 Magnetism Switch Min.Stroke	磁性开关型号 Magnetism Switch Type
32	32	
40	40	1,01,01,00
50	50	KCK2400C
63	63	(埋入式)
80	80	Embedding Type
100	100	

## 结构图 | Structure Drawing



## 零件表 | Part Sheet

序号 No	名称 Name	材料 Material
1	螺母 Nut	35
2	活塞杆 Piston Pot	45
3	轴封 Axes Envelop	PU
4	导封 Guide Envelop	含油轴承 Oiliness Bearing
5	连杆螺栓 Pot Bolt	35
6	前端盖 Front Cover	ZZnAl4-1
7	缓冲密封圈 Buffer Airproof Loop	PU
8	缓冲密封垫 Buffer Airproof Spacer	PU
9	缓冲活塞 Buffer Piston	POM
10	缸筒 Sylinder Canister	A6063-TS
11	"Y"形圈 "Y"Ring	NBR

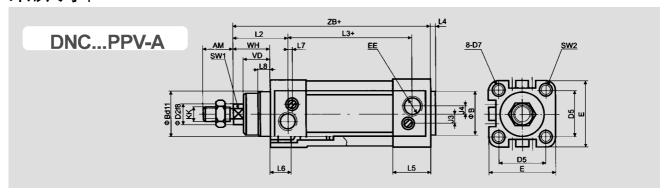
序号 No	名称 Name	材料 Material
12	衬圈 Washer	F4
13	磁环 Magnetic ring	磁塑 Magnetic Plastic
14	" 0 " 形圈 "O"Ring	NBR
15	前后活塞 Front and Back Piston	LY12
16	压紧螺母 Compaction Nut	LY12
17	后端盖 Back Cover	ZZnAl4-1
18	调节阀针 Adjust Valve Pin	HPb59-1
	_	



DNC Series ISO6431 Standard Cylinder

## 基本型 Base Type

外形尺寸 | Overall Dimension

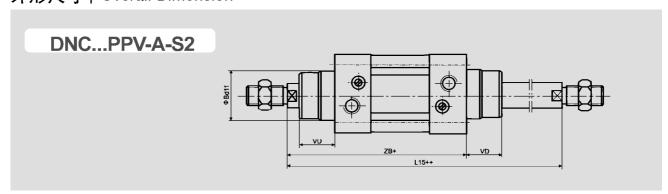


尺寸表 | Dimension Sheet

缸径 Bore	AM	В	D2	D5	D7	Е	E (G)	J3	J4	KK	L2	L3	L4	L5	L6	L7	L8	SW1	SW2	VD	WH	ZB
32	22	30	12	32.5	M6	45	1/8	6	5.2	M10 × 1.25	41.6	62.8	4	25.1	16	3.3	10	10	6	18	26	120
40	24	35	16	38	M6	54	1/4	8	6	M12 × 1.25	44	77	4	29.6	16	3.6	10.5	13	6	21.5	30	135
50	32	40	20	46.5	M8	64	1/4	10	8.5	M16 × 1.5	51	78	4	29.6	17	5.1	11.5	17	8	28	37	143
63	32	45	20	56.5	M8	75	3/8	12.4	10	M16 × 1.5	54	87	4	35.6	17	6.6	15	17	8	28.5	37	158
80	40	45	25	72	M10	93	3/8	12.5	8	M20 × 1.5	62.4	95.2	4	35.9	17	10.5	15.7	22	10	34.7	46	174
100	40	55	25	89	M10	110	1/2	11.8	10	M20 × 1.5	69.8	100.4	4	38.8	17	8	19.2	22	10	38.2	51	189

## 双活塞杆型 Double Piston Type

外形尺寸 | Overall Dimension

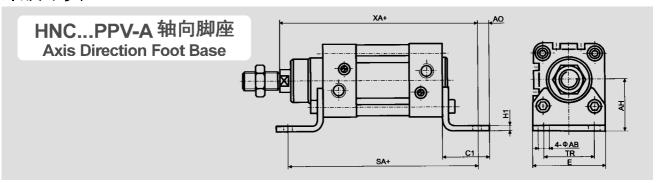


缸径 Bore	В	L15	VD	ZB
32	30	46	18	120
40	35	165	21.5	135
50	40	180	28	143
63	45	195	28.5	158
80	45	220	34.7	174
100	551	240	38.2	189



DNC Series ISO6431 Standard Cylinder

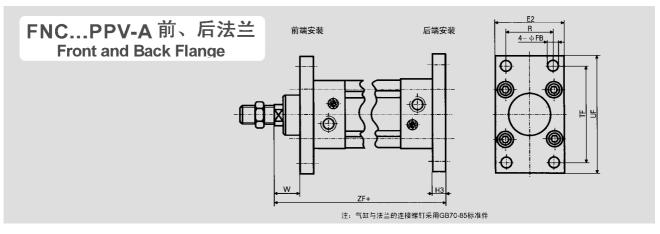
#### 外形尺寸 | Overall Dimension



#### 尺寸表 | Dimension Sheet

缸径 Bore	AB	AH	AO	C1	E	H1	SA	TR	XA
32	7	32	6.5	30.5	45	5	142	32	144
40	10	36	9	37	54	5	161	36	163
50	10	45	10.5	41.5	64	6	170	45	175
63	10	50	12.5	44.5	75	6	185	50	190
80	12	63	15	56	93	6	210	63	215
100	14.5	71	17.5	58.5	110	6	220	75	230

#### 外形尺寸 | Overall Dimension

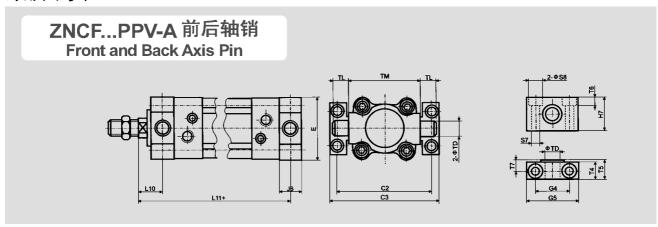


缸径 Bore	E2	FB н13	H3	R	TF	UF	w	ZF
32	50	7	10	32	64	80	16	130
40	55	9	10	36	72	90	20	145
50	65	9	12	45	90	110	25	155
63	75	9	12	50	100	125	25	170
80	100	12	16	63	126	154	30	190
100	120	14	16	75	150	186	35	205



DNC Series ISO6431 Standard Cylinder

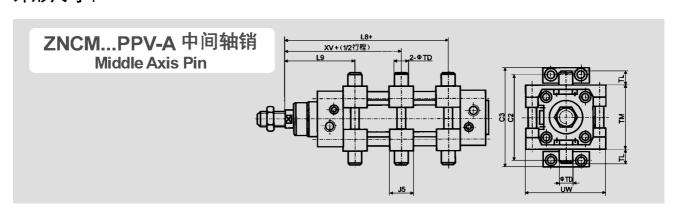
#### 外形尺寸 | Overall Dimension



#### 尺寸表 | Dimension Sheet

缸径 Bore	C2	СЗ	Е	G4	G5	J6	L10	L11	<b>S</b> 7	S8	T4	T5	T6	T7	TDe9/H7	πL	ТМ
32	71	86	45	32	46	16	18	128	6.6	11	15	18	6.8	10.5	12	12	50
40	87	105	54	36	55	20	20	145	9	15	18	21	9	12	16	16	63
50	99	117	64	36	55	24	25	155	9	15	18	21	9	12	16	16	75
63	116	136	75	42	65	24	25	170	11	18	20	23	11	13	20	20	90
80	136	156	93	42	65	28	32	188	11	18	20	23	11	13	20	20	110
100	164	189	110	50	75	38	32	208	14	20	25	28.5	13	16	25	25	132

## 外形尺寸 | Overall Dimension



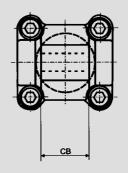
缸径 Bore	C2	СЗ	J5	L8	L9	TD e9/H7	πL	ТМ	UW	XV
32	71	86	30	79.9	66.1	12	12	50	65	73
40	87	105	32	89.4	75.6	16	16	63	75	82.5
50	99	117	34	94.4	83.6	16	16	75	95	90
63	116	136	41	101.9	93.1	20	20	90	105	97.5
80	136	156	44	118.1	103.9	20	20	110	130	110
100	164	189	48	126.2	113.8	25	25	132	145	120

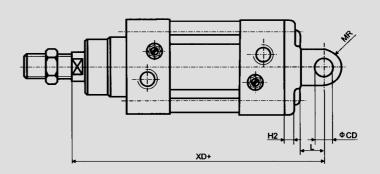


DNC Series ISO6431 Standard Cylinder

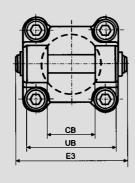
#### 外形尺寸 | Overall Dimension

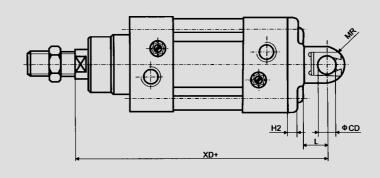
### SNCB...PPV-A 单耳座 Single Earring Base





### SNCL...PPV-A 双耳座轴向脚座 Axis Direction Foot Base





## 尺寸表 | Dimension Sheet

缸径 Bore	СВ	CD	E3	H2	L	MR	UB	XD
32	26	10	55	6	13	10	45	142
40	28	12	63	6	16	12	52	160
50	32	12	71	7	16	12	60	170
63	40	16	83	7	21	16	70	190
80	50	16	103	10.5	22	16	90	210
100	60	20	127	10.5	27	20	110	230